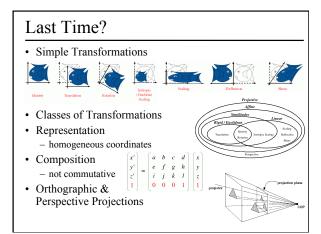
Adjacency Data Structures

includes material from Justin Legakis




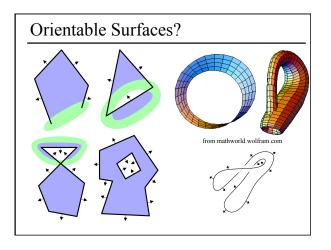
Today

- Surface Definitions
- Simple Data Structures
- Fixed Storage Data Structures
- Fixed Computation Data Structures
- Mesh Simplification

Today

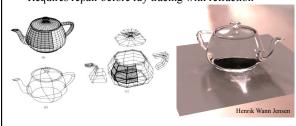
- Surface Definitions
 - Well-Formed Surfaces
 - Orientable Surfaces
 - Computational Complexity
- Simple Data Structures
- Fixed Storage Data Structures
- Fixed Computation Data Structures
- · Mesh Simplification





Closed Surfaces and Refraction

- Original Teapot model is not "watertight": intersecting surfaces at spout & handle, no bottom, a hole at the spout tip, a gap between lid & base
- Requires repair before ray tracing with refraction



Computational Complexity

- Adjacent Element Access Time
 - linear, constant time average case, or constant time?
 - requires loops/recursion/if?
- Memory
 - variable size arrays or constant size?
- Maintenance
 - ease of editing
 - ensuring consistency

Questions?

Today

- · Surface Definitions
- Simple Data Structures
 - List of Polygons
 - List of Edges
 - List of Unique Vertices & Indexed Faces:
 - Simple Adjacency Data Structure
- Fixed Storage Data Structures
- Fixed Computation Data Structures
- Mesh Simplification

List of Polygons:

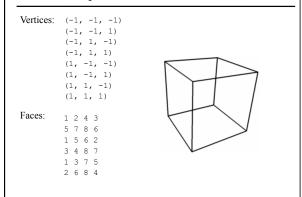
```
(3,-2,5), (3,6,2), (-6,2,4)
(2,2,4), (0,-1,-2), (9,4,0), (4,2,9)
(1,2,-2), (8,8,7), (-4,-5,1)
(-8,2,7), (-2,3,9), (1,2,-7)
```

List of Edges:

(3,6,2), (-6,2,4) (2,2,4), (0,-1,-2) (9,4,0), (4,2,9) (8,8,7), (-4,-5,1) (-8,2,7), (1,2,-7) (3,0,-3), (-7,4,-3) (9,4,0), (4,2,9) (3,6,2), (-6,2,4) (-3,0,-4), (7,-3,-4)



List of Unique Vertices & Indexed Faces:



Problems with Simple Data Structures

- No Adjacency Information
- Linear-time Searches





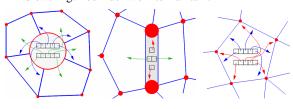
• Adjacency is implicit for structured meshes, but what do we do for unstructured meshes?

Mesh Data

- So, in addition to:
 - Geometric Information (position)
 - Attribute Information (color, texture, temperature, population density, etc.)
- Let's store:
 - Topological Information (adjacency, connectivity)

Simple Adjacency

- Each element (vertex, edge, and face) has a list of pointers to all incident elements
- · Queries depend only on local complexity of mesh
- · Data structures do not have fixed size
- Slow! Big! Too much work to maintain!



Questions?

Today

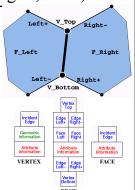
- Surface Definitions
- Simple Data Structures
- Fixed Storage Data Structures
 Winged Edge (Baumgart, 1975)
- Fixed Computation Data Structures
- Mesh Simplification

Winged Edge (Baumgart, 1975)

- Each edge stores pointers to 4 Adjacent Edges, 2 Face & 2 Vertex neighbors
- Vertices and Faces have a single pointer to one incident Edge
- Data Structure Size?

 Fixed
- How do we gather all faces surrounding one vertex?
 Messy, because there

Messy, because there is no consistent way to order pointers

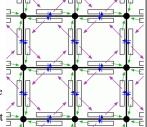


Today

- · Surface Definitions
- Simple Data Structures
- · Fixed Storage Data Structures
- Fixed Computation Data Structures
 - HalfEdge (Eastman, 1982)
 - SplitEdge
 - Corner
 - QuadEdge (Guibas and Stolfi, 1985)
 - FacetEdge (Dobkin and Laszlo, 1987)

HalfEdge (Eastman, 1982)

- Every edge is represented by two directed HalfEdge structures
- · Each HalfEdge stores:
 - vertex at end of directed edge
- symmetric half edge
 - face to left of edge
- next points to the HalfEdge counter-clockwise around face on left
- Orientation is essential, but an be done consistently!



HalfEdge (Eastman, 1982)

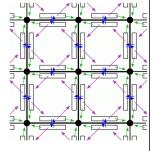
• Starting at a half edge, how do we find:

the other vertex of the edge? the other face of the edge? the clockwise edge around the face at the left? all the edges surrounding

the face at the left?

all the faces surrounding

the vertex?



HalfEdge (Eastman, 1982)

• Loop around a Face: HalfEdgeMesh::FaceLoop

(HalfEdge *HE) {
 HalfEdge *loop = HE;
 do {
 loop = loop->Next;
 } while (loop != HE);
}

• Loop around a Vertex: HalfEdgeMesh::VertexLoop

(HalfEdge *HE) {
 HalfEdge *loop = HE;
 do {
 loop = loop->Next->Sym;
 } while (loop != HE);

HalfEdge (Eastman, 1982)

• Data Structure Size?

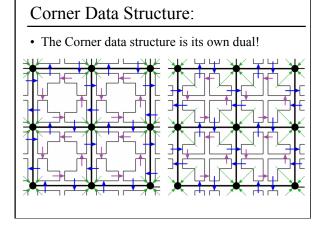
Fixed

- Data:
 - geometric information stored at Vertices
 - attribute information in Vertices, HalfEdges, and/or Faces
 - topological information in HalfEdges only!
- Orientable surfaces only (no Mobius Strips!)
- Local consistency everywhere implies global consistency
- Time Complexity?

linear in the amount of information gathered

SplitEdge Data Structure: • HalfEdge and SplitEdge are dual structures!

SplitEdgeMesh::FaceLoop() = HalfEdgeMesh::VertexLoop()
SplitEdgeMesh::VertexLoop() = HalfEdgeMesh::FaceLoop()



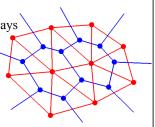
Questions?

Today

- · Surface Definitions
- Simple Data Structures
- Fixed Storage Data Structures
- Fixed Computation Data Structures
 - HalfEdge (Eastman, 1982)
 - SplitEdge
 - Corner
 - QuadEdge (Guibas and Stolfi, 1985)
 - FacetEdge (Dobkin and Laszlo, 1987)
- Mesh Simplification

QuadEdge (Guibas and Stolfi, 1985)

- Consider the Mesh and its *Dual* simultaneously
 - Vertices and Faces switch roles, we just re-label them
 - Edges remain Edges
- Now there are eight ways to look at each edge
 - Four ways to look at primal edge
 - Four ways to look at dual edge



QuadEdge (Guibas and Stolfi, 1985)

- Relations Between Edges: Edge Algebra
- Elements in Edge Algebra:
 - Each of 8 ways to look at each edge
- Operators in Edge Algebra:
 - Rot: Bug rotates 90 degrees to its left (switches to/from dual graph)
 - Sym: Bug turns around 180 degrees
 - Flip: Bug flips up-side down
 - Onext: Bug rotates CCW to next edge with same origin (either Vertex or Face)

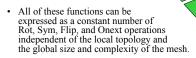
QuadEdge (Guibas and Stolfi, 1985)

- Some Properties of Flip, Sym, Rot, and Onext:
 - e Rot⁴ = e
 - $\ e \ Rot^2 \neq e$
 - e Flip² = e
 - e Flip Rot Flip Rot = e
 - e Rot Flip Rot Flip = e
 - e Rot Onext Rot Onext = e
 - e Flip Onext Flip Onext = e
 - e Flip-1 = e Flip
 - e Sym = e Rot²
 - $e Rot^{-1} = e Rot^3$
 - e Rot-1 = e Flip Rot Flip
 - e Onext⁻¹ = e Rot Onext Rot
 - e Onext⁻¹ = e Flip Onext Flip



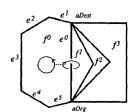
QuadEdge (Guibas and Stolfi, 1985)

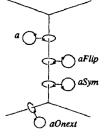
- · Other Useful Definitions:
 - e Lnext = e Rot-1 Onext Rot
 - e Rnext = e Rot Onext Rot-
 - e Dnext = e Sym Onext Sym-1
 - e Oprev = e Onext⁻¹ = e Rot Onext Rot
 - e Lprev = e Lnext⁻¹ = e Onext Sym
 - e Rprev = e Rnext⁻¹ = e Sym Onext
 - e Dprev = e Dnext⁻¹ = e Rot⁻¹ Onext Ro



FacetEdge (Dobkin and Laszlo, 1987)

- QuadEdge (2D, surface) → FacetEdge (3D, volume)
- Faces → Polyhedra / Cells
- Edge → Polygon & Edge pair





Questions?

Today

- Surface Definitions
- Simple Data Structures
- Fixed Storage Data Structures
- Fixed Computation Data Structures
- Mesh Simplification



Hugues Hoppe "Progressive Meshes" SIGGRAPH 1996

Progressive Meshes

- · Mesh Simplification
 - vertex split / edge collapse
 - geometry & discrete/scalar attributes
 - priority queue
- · Level of Detail
 - geomorphs
- Progressive Transmission
- · Mesh Compression
- Selective Refinement
 - view dependent

Selective Refinement

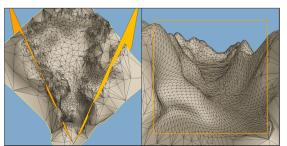
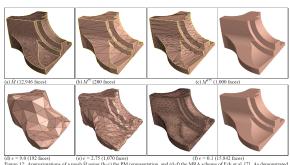


Figure 10: Selective refinement of a terrain mesh taking into account view frustum, silhou ette regions, and projected screen size of faces (7,438 faces).

Preserving Discontinuity Curves



Other Simplification Strategies

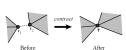
• Remove a vertex & surrounding triangles, re-triangulate the hole





- Merge Nearby Vertices
 - will likely change the topology...





from Garland & Heckbert, "Surface Simplification Using Quadric Error Metrics" SIGGRAPH 1997

When to Preserve Topology?







Figure 3: On the left is a regular grid of 100 closely spaced cubes. In the middle, an approximation built using only edge contractions demonstrates unacceptable fragmentation. On the right, the result of using more general pair contractions to achieve aggregation is an approximation much closer to the original.

from Garland & Heckbert, "Surface Simplification Using Quadric Error Metrics" SIGGRAPH 1997

Quadric Error Simplification

- Contract (merge) vertices v_i and v_j if:
 - $-(v_i, v_i)$ is an edge, or
 - $||v_i v_i|| \le t$, where t is a threshold parameter
- Track cumulative error by summing 4x4 quadric error matrices after each operation:

$$\begin{split} \Delta(\mathbf{v}) &= \sum_{p \in plane(\mathbf{v})} (\mathbf{v}^T p) (p^T \mathbf{v}) \\ &= \sum_{p \in plane(\mathbf{v})} \mathbf{v}^T (p p^T) \mathbf{v} \\ &= \mathbf{v}^T \left(\sum_{p \in plane(\mathbf{v})} K_p \right) \mathbf{v} \end{split}$$

"Surface Simplification

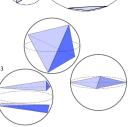
Garland & Heckbert, Using Quadric Error Metrics" SIGGRAPH 1997

Judging Element Quality

• How "equilateral" are the elements?



- Ratio of shortest to longest edge
- Ratio of area to perimeter²
- Smallest angle
- Ratio of area to area of smallest circumscribed circle
- · For Tetrahedra?
 - Ratio of volume2 to surface area3
 - Smallest solid angle
 - Ratio of volume to volume of smallest circumscribed sphere



Readings for Tuesday (2/1) pick one

- "Geometry Images", Gu, Gortler, & Hoppe, SIGGRAPH 2002
- "Teddy: A Sketching Interface for 3D Freeform Design", Igarashi et al., SIGGRAPH 1999



 Post a comment or question on the LMS discussion by 10am on Tuesday